

Year 12 Work Experience



Year 12 work experience 2024 Monday 1- Friday 5 July 2024

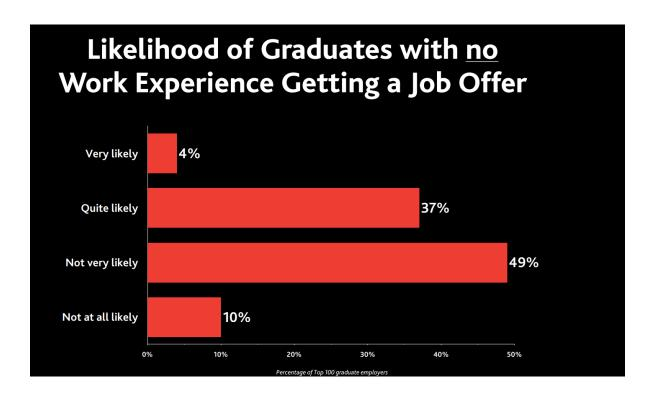


Today's session

- Why is work experience a good thing?
- How to organise it
- Student stories
- The Unifrog placement tool keep on listening; if it's not on Unifrog it isn't a work experience placement!

31% of last year's vacancies were filled by graduates who'd completed work experience with the employer.

High Fliers Graduate Market 2022



Why work experience?

- Develop skills that employers want
- Try out a possible career route
- May be required for a specific course
- Organising a placement in itself gives you skills RESILIENCE!
- You may get a reference or even a part-time job
- Gives you things to talk about in an interview
- Starts you off networking
- Teaches you workplace behaviour

Opportunity to experience how work is different to school / relevance of school

Find out what you don't want to do – this is just as important

Trial a potential future career

Work Experience

Inspiration

Reference

Be treated as an adult – extra responsibilities

Contact with employers/ employees with a range of work experiences

Work experience – things to think about!

- You will probably have to apply for several placements
- Make sure your application is professional spelling and grammar, formal English. First impressions count.
- Priority now is to organise your placement and get your CV ready
- You may well have to follow up your original contact suggest 10 days
- Be prepared to travel- if you're waiting for a driving test check there is a public transport route
- You may need to travel/live away for the week.
- Think broadly bus routes into Peterborough, Deeping industrial estate, stay with relatives, London?
- Doesn't necessarily have to be what you're going to do as a career – any experience is good.

Vocational courses

Vocational courses often require relevant work experience: Eg medicine, healthcare, veterinary, teaching, social work, agriculture Eg University of Nottingham Veterinary Medicine

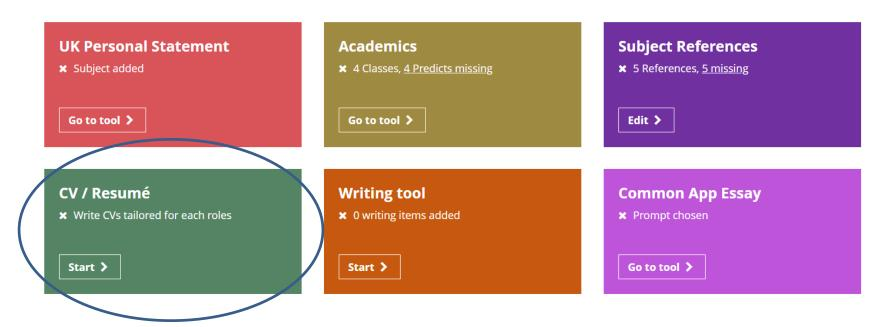
Work experience can be done over varying hours and days and should include: A
minimum of 3 weeks of animal handling. Up to 2 weeks of either customer facing
and/or teamwork experience. Up to 2 weeks for the completion of the Virtual Work
Experience and Exploring the Veterinary Profession free online course.

Putting together a CV

Remember there is the CV tool in Unifrog



Drafting application materials



Dear Sir/Madam [or name],

I am a year 12 student from Bourne Grammar School. I would like to enquire about a potential work experience placement at [company name], which I will be available to carry out for one week from Monday 1 July –Friday 5 July 2024.

I am currently studying A levels in [subjects]. I am keen on gaining some practical work experience in [chosen field of work], because [reasoning for pursuing a placement with this specific company and field].

In my spare time, I like to [list relevant hobbies and interests], and I've also had some experience in/am a member of [list any groups/clubs/other work experience]. As an enthusiastic student with a keen interest in [name career area], I would be very grateful to be considered for an opportunity at [company name].

If you are able to offer me a place, our School uses Unifrog software to process the administration relating to work experience; if you are able to let me know if you are able to offer me a place I will arrange for you to receive a form which asks you to confirm the details of the placement and answer a few basic health and safety questions.

I look forward to hearing from you soon.

Yours [sincerely/faithfully]

[Your name]

Using the Unifrog placement tool

Here is a 4-minute loom video.

3 forms

1. Student form – completed by you!

2. Employer form – details of the placement including health

and safety

3. Parent form – to give their consent



School gives permission

Student form

- Student initial form
- School placement coordinator name
- Name of business / organisation
- Start and End dates
- Employer placement lead name and email address
- Placement address
- Is this the workplace where you'll be based throughout the placement?
- Will you live at home as normal during the placement?
- How will you travel to and from the placement?
- Do you have any special needs, illnesses or injuries that may affect your placement? (the answer to this question is kept confidential from the parent / guardian)
- Parent / guardian (who must also be your emergency contact) name and email address
- Do you agree to abide by confidentiality, safety, and absence rules?

Employer form

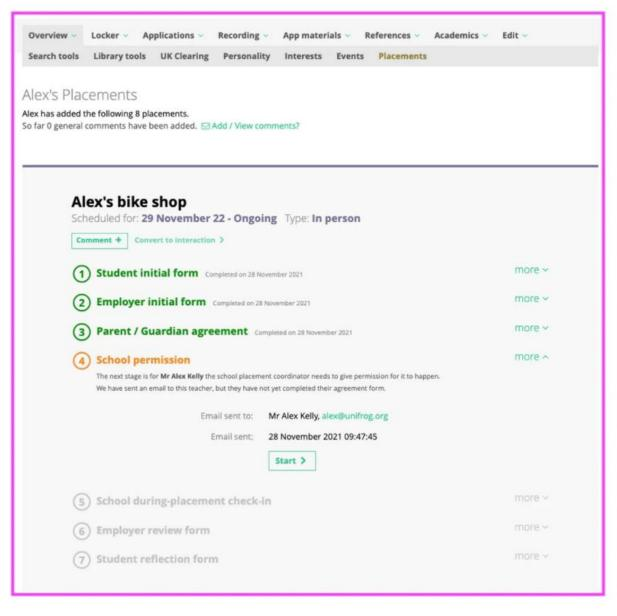
- Employer contact details
- Description of the placement
- Working hours
- Dress code
- Confirmation of Employers Liability Insurance including policy number
- Confirmation of up-to-date risk assessment/ health and safety policy



Parent form

Agrees that student can take part in placement

You can check the progress of your forms



Key deadlines

All forms- student, employer and parent to be completed by Friday 15 March 2024.

It sounds a long time away but it really isn't!

Key points

- Student form must be 100% accurate correct email is paramount
- You need to be proactive
- First impressions please and thank yous

Final thoughts

- Make the most of this opportunity
- Take responsibility for your placement
- Move out of your comfort zone
- Communication and organisation
- Think outside the box student railcard, university placement?
- Personal development
- Expectations and good manners
- There is a careers area in the open drive presentation and documentation will go in it
- Good luck!